

# anti- SNAP23 antibody

#### **Product Information**

Catalog No.: FNab08054

Size:  $100\mu g$  Form: liquid

Purification: Immunogen affinity purified

Purity: ≥95% as determined by SDS-PAGE

Host: Rabbit

Clonality: polyclonal

Clone ID: None IsoType: IgG

Storage: PBS with 0.02% sodium azide and 50% glycerol pH 7.3, -20°C for 12

months (Avoid repeated freeze / thaw cycles.)

### **Background**

Essential component of the high affinity receptor for the general membrane fusion machinery and an important regulator of transport vesicle docking and fusion.

#### **Immunogen information**

Immunogen: synaptosomal-associated protein, 23kDa

Synonyms: None

Observed MW: 23-25 kDa UniprotID: 000161

## **Application**

Reactivity: Human, Mouse, Rat

Tested Application: ELISA, WB, IHC, IF, FC, IP

Recommended dilution: WB: 1:500-1:2000; IP: 1:200-1:1000; IHC: 1:20-1:200; IF: 1:20-1:200

Image:

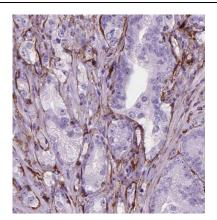
#### 1

#### Wuhan Fine Biotech Co., Ltd.

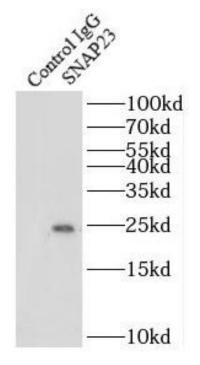
B9 Bld, High-Tech Medical Devices Park, No. 818 GaoxinAve. East Lake High-Tech Development Zone. Wuhan, Hubei, China (430206)

Tel:(0086)027-87384275 Fax: (0086)027-87800889 <u>www.fn-test.com</u>



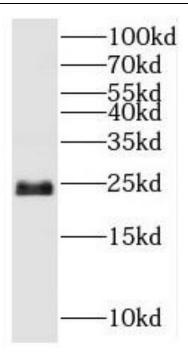


Immunohistochemistry of paraffin-embedded human prostate cancer using FNab08054(SNAP23 antibody) at dilution of 1:50



IP Result of anti-SNAP23 (IP:FNab08054, 4ug; Detection:FNab08054 1:500) with HeLa cells lysate 880ug.





HepG2 cells were subjected to SDS PAGE followed by western blot with FNab08054(SNAP23 antibody) at dilution of 1:1000

B9 Bld, High-Tech Medical Devices Park, No. 818 GaoxinAve.East Lake High-Tech Development Zone.Wuhan, Hubei, China(430206)

Tel: (0086)027-87384275 Fax: (0086)027-87800889 www.fn-test.com