

anti- OSBPL11 antibody

Product Information

Catalog No.:	FNab06018
Size:	100µg
Form:	liquid
Purification:	Immunogen affinity purified
Purity:	\geq 95% as determined by SDS-PAGE
Host:	Rabbit
Clonality:	polyclonal
Clone ID:	None
IsoType:	IgG
Storage:	PBS with 0.02% sodium azide and 50% glycerol pH 7.3, -20°C for 12 months (Avoid repeated freeze / thaw cycles.)

Background

Plays a role in regulating ADIPOQ and FABP4 levels in differentiating adipocytes and is also involved in regulation of adipocyte triglyceride storage(PubMed:23028956). Weakly binds 25-hydroxycholesterol(PubMed:17428193).

Immunogen information

Immunogen:	oxysterol binding protein-like 11
Synonyms:	ORP11, OSBP12
Observed MW:	84 kDa
UniprotID :	Q9BXB4

Application

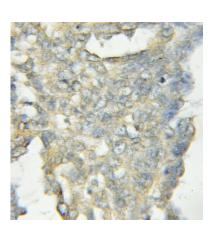
Reactivity:	Human	
Tested Application:	ELISA, WB, IHC, IP	
Recommended dilution: WB: 1:500-1:2000; IP: 1:200-1:1000; IHC: 1:20-1:200		
Image:		

Wuhan Fine Biotech Co., Ltd.

B9 Bld, High-Tech Medical Devices Park, No. 818 GaoxinAve.East Lake High-Tech Development Zone.Wuhan,Hubei, China(430206)Tel :(0086)027-87384275Fax: (0086)027-87800889 www.fn-test.com

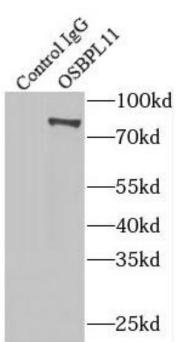
1





Immunohistochemistry of paraffin-embedded human ovary tumor using FNab06018(OSBPL11 antibody) at dilution of 1:50

IP Result of anti-OSBPL11 (IP:FNab06018, 4ug; Detection:FNab06018 1:300) with mouse testis tissue lysate 4000ug.




Wuhan Fine Biotech Co., Ltd.

B9 Bld, High-Tech Medical Devices Park, No. 818 GaoxinAve.East Lake High-Tech Development Zone.Wuhan, Hubei, China(430206)

Tel :(0086)027-87384275 Fax: (0086)027-87800889 <u>www.fn-test.com</u>





human skeletal muscle tissue were subjected to SDS PAGE followed by western blot with FNab06018(OSBPL11 antibody) at dilution of 1:500

Wuhan Fine Biotech Co., Ltd.

B9 Bld, High-Tech Medical Devices Park, No. 818 GaoxinAve.East Lake High-Tech Development Zone.Wuhan, Hubei, China(430206)

Tel :(0086)027-87384275 Fax: (0086)027-87800889 <u>www.fn-test.com</u>