

anti- NQO1 antibody

Product Information

Catalog No.: FNab05830

Size: 100μg Form: liquid

Purification: Immunogen affinity purified

Purity: ≥95% as determined by SDS-PAGE

Host: Rabbit

Clonality: polyclonal

Clone ID: None IsoType: IgG

Storage: PBS with 0.02% sodium azide and 50% glycerol pH 7.3, -20°C for 12

months (Avoid repeated freeze / thaw cycles.)

Background

The enzyme apparently serves as a quinone reductase in connection with conjugation reactions of hydroquinons involved in detoxification pathways as well as in biosynthetic processes such as the vitamin K-dependent gamma-carboxylation of glutamate residues in prothrombin synthesis.

Immunogen information

Immunogen: NAD(P)H dehydrogenase, quinone 1

Synonyms: Azoreductase, DHQU, DIA4, DT diaphorase, DTD, Menadione

reductase, NQO1, Phylloquinone reductase, QR1, Quinone reductase 1

Observed MW: 31 kDa UniprotID: P15559

Application

Reactivity: Human, Mouse, Rat

Tested Application: ELISA, WB, IHC, IF, IP, FC

Recommended dilution: WB: 1:500-1:2000; IP: 1:150-1:600; IHC: 1:100-1:500; IF: 1:20-1:200

Wuhan Fine Biotech Co., Ltd.

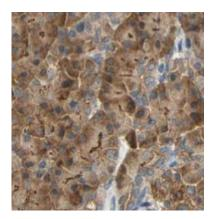
B9 Bld, High-Tech Medical Devices Park, No. 818 GaoxinAve.East Lake High-Tech Development Zone.Wuhan, Hubei, China(430206)

Tel:(0086)027-87384275 Fax: (0086)027-87800889 www.fn-test.com

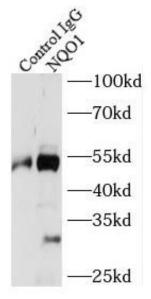
1



Image:

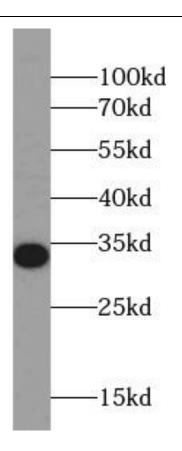


Immunohistochemistry of paraffin-embedded human pancreas cancer tissue slide using FNab05830(NQO1 Antibody) at dilution of 1:200



IP result of anti-NQO1(IP:FNab05830, 4ug; Detection:FNab05830 1:300) with HepG2 cells lysate 3000 ug





K-562 cells were subjected to SDS PAGE followed by western blot with FNab05830(NQO1 Antibody) at dilution of 1:1000

B9 Bld, High-Tech Medical Devices Park, No. 818 GaoxinAve. East Lake High-Tech Development Zone. Wuhan, Hubei, China (430206)

Tel: (0086)027-87384275 Fax: (0086)027-87800889 www.fn-test.com