

anti- LDHA-Specific antibody

Product Information

Catalog No.: FNab04737

Size: 100μg Form: liquid

Purification: Immunogen affinity purified

Purity: ≥95% as determined by SDS-PAGE

Host: Rabbit

Clonality: polyclonal

Clone ID: None IsoType: IgG

Storage: PBS with 0.02% sodium azide and 50% glycerol pH 7.3, -20°C for 12

months (Avoid repeated freeze / thaw cycles.)

Background

None

Immunogen information

Immunogen: lactate dehydrogenase A

Synonyms: lactate dehydrogenase A, LDH A, LDH M, LDH muscle subunit, LDH1,

LDHA, PIG19

Observed MW: 37 kDa UniprotID: P00338

Application

Reactivity: Human, Mouse, Rat

Tested Application: ELISA, WB, IHC, IF, FC, IP

Recommended dilution: WB: 1:1000-1:4000; IP: 1:1000-1:4000; IHC: 1:20-1:200; IF: 1:20-1:200

Image:

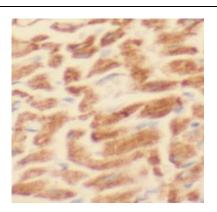
1

Wuhan Fine Biotech Co., Ltd.

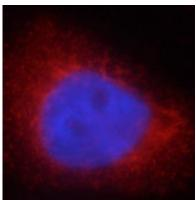
B9 Bld, High-Tech Medical Devices Park, No. 818 GaoxinAve.East Lake High-Tech Development Zone.Wuhan, Hubei, China(430206)

Tel :(0086)027-87384275 Fax: (0086)027-87800889 <u>www.fn-test.com</u>






Immunohistochemistry of paraffin-embedded human heart using FNab04737(LDHA-Specific antibody) at dilution of 1:100

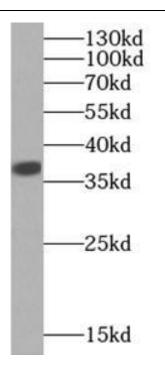


Immunofluorescent analysis of Hela cells, using FNab04737 (LDHA-Specific antibody) at 1:25 dilution and Rhodamine-labeled goat anti-rabbit IgG (red)



IP Result of anti-LDHA-Specific (IP:FNab04737, 4ug; Detection:FNab04737 1:2000) with mouse kidney tissue lysate 4000ug.





A431 cells were subjected to SDS PAGE followed by western blot with FNab04737(LDHA-Specific antibody) at dilution of 1:2000

B9 Bld, High-Tech Medical Devices Park, No. 818 GaoxinAve. East Lake High-Tech Development Zone. Wuhan, Hubei, China (430206)

Tel:(0086)027-87384275 Fax: (0086)027-87800889 www.fn-test.com