

anti- LAG-3 antibody

Product Information

Catalog No.:	FNab04676
Size:	100µg
Form:	liquid
Purification:	Immunogen affinity purified
Purity:	\geq 95% as determined by SDS-PAGE
Host:	Rabbit
Clonality:	polyclonal
Clone ID:	None
IsoType:	IgG
Storage:	PBS with 0.02% sodium azide and 50% glycerol pH 7.3, -20°C for 12 months (Avoid repeated freeze / thaw cycles.)
Rockground	

Background

None

Immunogen information

Immunogen:	lymphocyte-activation gene 3
Synonyms:	CD223, FDC, LAG3, LAG-3, lymphocyte activation gene 3, Protein FDC
Observed MW:	54kd,60-65kd
UniprotID :	P18627

Application

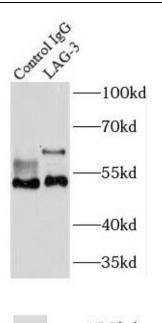
Reactivity:	Human, Mouse, Rat
Tested Application:	ELISA, WB, IP
Recommended dilution:	WB: 1:500-1:1000; IP: 1:500-1:1000
Image:	

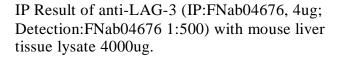
Wuhan Fine Biotech Co., Ltd.

B9 Bld, High-Tech Medical Devices Park, No. 818 GaoxinAve.East Lake High-Tech Development Zone.Wuhan, Hubei, China(430206)


Tel :(0086)027-87384275 Fax: (0086)027-87800889 www.fn-test.com







mouse liver tissue were subjected to SDS PAGE followed by western blot with FNab04676(LAG-3 antibody) at dilution of 1:500



Wuhan Fine Biotech Co., Ltd.

B9 Bld, High-Tech Medical Devices Park, No. 818 GaoxinAve.East Lake High-Tech Development Zone.Wuhan, Hubei, China(430206)

Tel :(0086)027-87384275 Fax: (0086)027-87800889 www.fn-test.com