

# anti- INTS8 antibody

#### **Product Information**

Catalog No.: FNab04365

Size: 100μg Form: liquid

Purification: Immunogen affinity purified

Purity: ≥95% as determined by SDS-PAGE

Host: Rabbit

Clonality: polyclonal

Clone ID: None IsoType: IgG

Storage: PBS with 0.02% sodium azide and 50% glycerol pH 7.3, -20°C for 12

months (Avoid repeated freeze / thaw cycles.)

### **Background**

Component of the Integrator complex, a complex involved in the small nuclear RNAs(snRNA) U1 and U2 transcription and in their 3'-box-dependent processing. The Integrator complex is associated with the C-terminal domain(CTD) of RNA polymerase II largest subunit(POLR2A) and is recruited to the U1 and U2 snRNAs genes.

### **Immunogen information**

Immunogen: integrator complex subunit 8

Synonyms: C8orf52, INT8, integrator complex subunit 8, INTS8, Protein kaonashi 1

Observed MW: 113 kDa Uniprot ID: Q75QN2

#### **Application**

Reactivity: Human

Tested Application: ELISA, WB, IHC, IF

Recommended dilution: WB: 1:200-1:1000; IF: 1:10-1:100; IHC: 1:20-1:200

#### Wuhan Fine Biotech Co., Ltd.

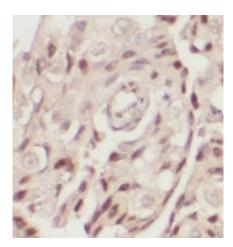
B9 Bld, High-Tech Medical Devices Park, No. 818 Gaoxin Ave. East Lake High-Tech Development Zone. Wuhan, Hubei, China (430206)

Tel:(0086)027-87384275 Fax: (0086)027-87800889 <u>www.fn-test.com</u>

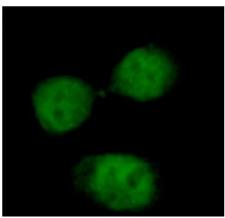
1



## Image:

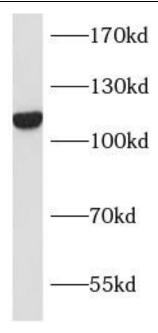


Immunohistochemistry of paraffin-embedded human breast cancer using FNab04365(INTS8 antibody) at dilution of 1:100



Immunofluorescent analysis of Hela cells using FNab04365(INTS8 antibody) at dilution of 1:25





MCF7 cells were subjected to SDS PAGE followed by western blot with FNab04365(INTS8 antibody) at dilution of 1:300