

anti- HTR4 antibody

Product Information

Catalog No.: FNab04068

Size: 100μg Form: liquid

Purification: Immunogen affinity purified

Purity: ≥95% as determined by SDS-PAGE

Host: Rabbit

Clonality: polyclonal

Clone ID: None IsoType: IgG

Storage: PBS with 0.02% sodium azide and 50% glycerol pH 7.3, -20°C for 12

months (Avoid repeated freeze / thaw cycles.)

Background

This is one of the several different receptors for 5-hydroxytryptamine(serotonin), a biogenic hormone that functions as a neurotransmitter, a hormone, and a mitogen. The activity of this receptor is mediated by G proteins that stimulate adenylate cyclase.

Immunogen information

Immunogen: 5-hydroxytryptamine(serotonin) receptor 4

Synonyms: 5 HT 4, 5 HT4R, 5 hydroxytryptamine receptor 4, HTR4,

Serotonin receptor 4

Observed MW: 40-60 kDa
Uniprot ID: Q13639

Application

Reactivity: Human, Mouse, Rat Tested Application: ELISA, WB, IHC, IF

Recommended dilution: WB: 1:500-1:1000; IHC: 1:20-1:200; IF: 1:50-1:500

Wuhan Fine Biotech Co., Ltd.

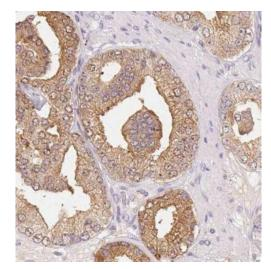
B9 Bld, High-Tech Medical Devices Park, No. 818 Gaoxin Ave. East Lake High-Tech Development Zone. Wuhan, Hubei, China (430206)

Tel:(0086)027-87384275 Fax: (0086)027-87800889 <u>www.fn-test.com</u>

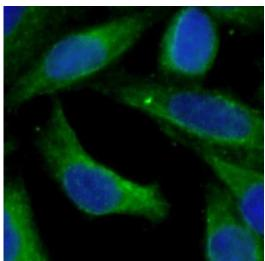
1



Image:

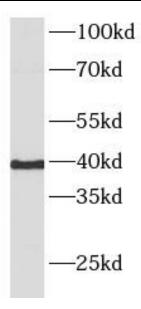


Immunohistochemistry of paraffin-embedded human prostate hyperplasia slide using FNab04068(HTR4 Antibody) at dilution of 1:50



Immunofluorescent analysis of HeLa cells using FNab04068 (HTR4 antibody) at dilution of 1:100 and Alexa Fluor 488-conjugated Goat Anti-Rabbit IgG(H+L)





Hela cells were subjected to SDS PAGE followed by western blot with FNab04068(HTR4 antibody) at dilution of 1:500

B9 Bld, High-Tech Medical Devices Park, No. 818 Gaoxin Ave. East Lake High-Tech Development Zone. Wuhan, Hubei, China (430206)

Tel:(0086)027-87384275 Fax: (0086)027-87800889 <u>www.fn-test.com</u>