

#### Wuhan Fine Biotech Co.,Ltd.

C6-323 Biolake, No. 666 Gaoxin Ave.
East Lake High-tech Development District
Wuhan City, Hubei, China (Zip code 430072)
Tel: 0086-027-87384275 Fax:0086-027-87800889

# anti- FUT8 antibody

#### **Product Information**

Catalog No.: FNab03251 Size:  $100 \mu g$  Form: liquid

Purification: Immunogen affinity purified

Purity: ≥95% as determined by SDS-PAGE

Host: Rabbit Clonality: polyclonal

IsoType: IgG

Storage: PBS with 0.02% sodium azide and 50% glycerol pH 7.3, -20 °C for 12

months (Avoid repeated freeze / thaw cycles.)

### **Background**

Catalyzes the addition of fucose in alpha 1-6 linkage to the first GlcNAc residue, next to the peptide chains in N-glycans.

## **Immunogen information**

Immunogen: fucosyltransferase 8(alpha(1,6) fucosyltransferase)

Synonyms: alpha1 6FucT, Fucosyltransferase 8, FUT8

Observed MW: 47-70 kDa Uniprot ID: Q9BYC5

# **Application**

Reactivity: Human, Mouse, Rat Tested Application: ELISA, WB, IHC

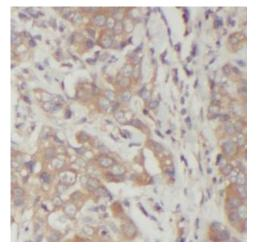
Recommended dilution: WB: 1:500-1:1000; IHC: 1:20-1:200

Image:

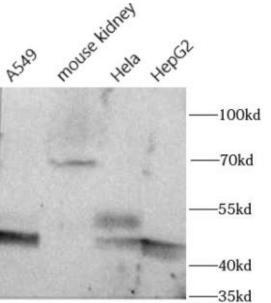


### Wuhan Fine Biotech Co.,Ltd.

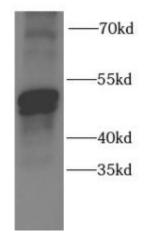
C6-323 Biolake, No. 666 Gaoxin Ave.
East Lake High-tech Development District
Wuhan City, Hubei, China (Zip code 430072)
Tel: 0086-027-87384275 Fax:0086-027-87800889



Immunohistochemistry of paraffin-embedded human breast cancer using FNab03251(FUT8 antibody) at dilution of 1:50



Various lysates were subjected to SDS PAGE followed by western blot with FNab03251(FUT8 antibody) at dilution of 1:500



Mouse lung were subjected to SDS PAGE followed by western blot with FNab03251(FUT8 antibody) at dilution of 1:500